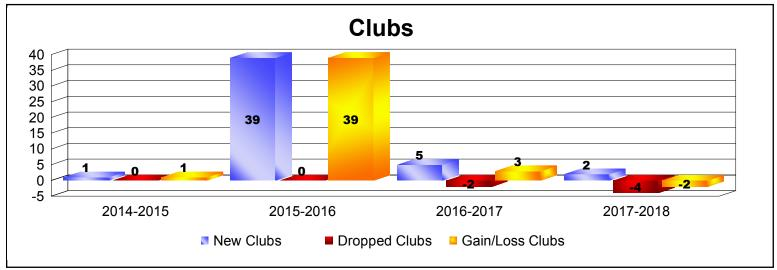
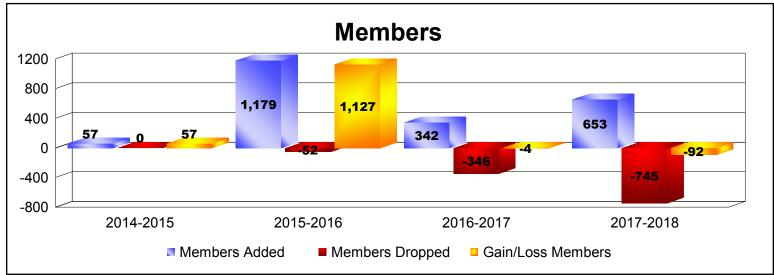
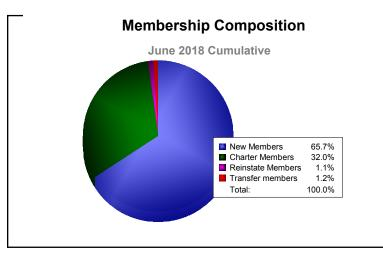
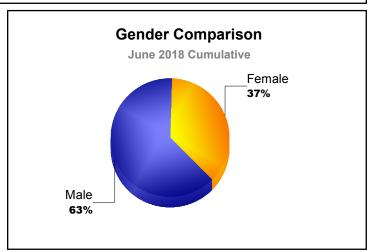
District 391 As of June 2018 Cumulative

Year	New Clubs	Dropped Clubs	Gain/ Loss Clubs	New Members	Charter Members	Reinstate Members	Transfer Members	Total Member Added	Total Members Dropped	Gain/ Loss Members
2014-2015	1	0	1	0	57	0	0	57	0	57
2015-2016	39	0	39	72	1107	0	0	1179	-52	1127
2016-2017	5	-2	3	173	161	0	8	342	-346	-4
2017-2018	2	-4	-2	429	209	7	8	653	-745	-92
Average	12	-2	10	169	384	2	4	558	-286	272









MBR0065 Page 1 of 1 8/27/2018 9:26:34AM